Fund Factsheet

Schroder Dynamic Balanced Fund

All data expressed as of 28 March 2024, unless otherwise s

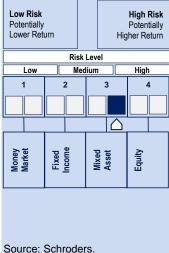
Fund Category: Balanced

Effective Date

22 May 2014 **Effective Statement** S-244/D.04/2014 Launch date 10 June 2014 Currency IDR Unit Price (NAV per Unit) IDR 1,815.56 Fund Size IDR 148,393,556,383 **Minimum Initial Subscription** IDR 10,000 (Not applicable if subscription is made via Mutual Fund Selling Agent). Number of Offered Units 3,000,000,000 Valuation Period Daily **Subscription Fee** Maximum 2% **Redemption Fee** Maximum 1% **Switching Fee** Maximum 1.5% **Management Fee** Maximum 2.5% p.a. **Custodian Bank** PT Bank HSBC Indonesia **Custodian Fee** Maximum 0.25% p.a. **ISIN Code** IDN000179108 **Bloomberg Ticker** SCHSDBF IJ Benchmark 80% JCI 20% IBPA Gov't Bond Index Main Risk Factor Risk of Deteriorating Economic and Political Conditions **Risk of Decrease In Investment** Value **Risk of Liquidity**

Risk of Dissolution and Liquidation **Risk of Regulatory Change Risk Level**





About Schroders

PT. Schroder Investment Management Indonesia ("PTSIMI") is a 99% owned subsidiary of Schroders Plc. headquartered in the United Kingdom. Schroders started its investment management business in 1926 and managed funds approximately USD 956.9 billion (as of December 2023) for its clients worldwide. PT. SIMI manages funds aggregating IDR 68.81 trillion (as of March 2024) for its retail and institutional clients in Indonesia including pension funds, insurance companies and social foundations. PTSIMI is licensed and supervised by the Financial Services Authority (OJK) based on decree no. KEP-04/PM/MI/1997 dated 25 April 1997.

Investment Objective

Schroder Dynamic Balanced Fund aims to provide an optimum long-term capital growth through active investment strategy in equities, debt securities and money market instruments including time deposit.

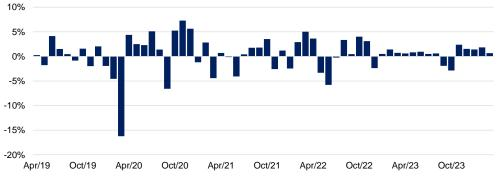
Investment Policy		Asset Allocation as of Reporting Date			
Equities	1 - 79%	Equities	62.93%		
Debt Securities	1 - 79%	Debt Securities	26.91%		
Money Market	1 - 79%	Money Market	10.16%		

Top Holdings	
Astra International Tbk. (Equity)	2.84%
Bank Central Asia Tbk. (Equity)	8.88%
Bank Mandiri (Persero) Tbk. (Equity)	9.66%
Bank Rakyat Indonesia (Persero) Tbk. (Equity)	8.46%
Mayora Indah Tbk. (Equity)	3.27%
Mitra Adiperkasa Tbk. (Equity)	3.96%
OBLIGASI NEGARA REPUBLIK INDONESIA SERI FR0082 (Bond)	4.81%
OBLIGASI NEGARA REPUBLIK INDONESIA SERI FR0091 (Bond)	2.39%
OBLIGASI NEGARA REPUBLIK INDONESIA SERI FR0096 (Bond)	2.07%
Telkom Indonesia (Persero) Tbk. (Equity)	3.15%

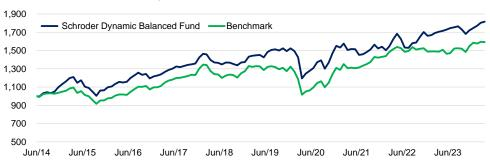
Investment Performance

Period	1 Month	3 Month	6 Month	YTD	1 Year	3 Year	5 Year	SI ^
Fund	0.65%	3.93%	4.90%	3.93%	6.48%	20.56%	25.43%	81.56%
Benchmark	-0.27%	0.39%	4.73%	0.39%	7.05%	21.84%	19.72%	59.15%
The Best Monthly Return	7.28%	7.28% (Nov-20)					^ Sinc	e Inception
The Worst Monthly Return	-16.23% (Mar-20)							

Monthly Returns During the Last 5 Years



Unit Price Movement Since Inception



Benchmark History

Since March 2017 Prior to March 2017 : 80% JCI + 20% IBPA Government Bond Index : 70% JCI + 30% Average Time Deposit Rate

Awards



About Custodian Bank

PT Bank HSBC Indonesia (formerly PT Bank Ekonomi Raharja), which has been operating in Indonesia since 1989, is part of the HSBC Group and has a license from OJK to operate as a custodian in the capital market based on decision No KEP-02/PM.2/2017 dated 20 January 2017. PT Bank HSBC Indonesia is registered and supervised by the OJK.

MORE INFORMATION IS AVAILABLE IN THE FUND'S PROSPECTUS, WHICH IS AVAILABLE AT WWW.SCHRODERS.CO.ID

BASED ON THE PREVAILING OJK REGULATION, SUBSCRIPTION, SWITCHING AND REDEMPTION CONFIRMATION LETTERS ARE VALID PROOF OF MUTUAL FUND UNITS OWNERSHIP, WHICH ARE ISSUED AND DELIVERED BY THE CUSTODIAN BANK. INVESTMENT THROUGH MUTUAL FUNDS CONTAINS RISK. PRIOR TO INVESTING IN MUTUAL FUND, PROSPECTIVE INVESTORS MUST READ AND UNDERSTAND THE PROSPECTUS. PAST PERFORMANCE DOES NOT GUARANTEE/REFLECT INDICATIONS OF FUTURE PERFORMANCE. THE INDONESIAN FINANCIAL SERVICES AUTHORITY (OJK) MAKES NO STATEMENT OF APPROVAL OR DISAPPROVAL OF THIS INSTRUMENT, NOR EXPRESSING THE ACCURACY OR ADEQUACY OF THE CONTENTS OF THIS MUTUAL FUND PROSPECTUS. ANY STATEMENT CONTRARY WITH THESE MATTER IS AN ILLEGAL ACT.

Mutual fund is a capital market product and is not issued by Mutual Fund Selling Agent/banks. Mutual Fund Selling Agent is not responsible for the demands and risks of managing the mutual fund portfolio carried out by PT Schroder Investment Management Indonesia ("PTSIMI"). This fund factsheet does not replace the Mutual Fund Prospectus and has been prepared by PTSIMI for information purposes only and is not an offer to buy or a request to sell. All information contained in this document is presented correctly. If necessary, investors are advised to seek professional opinion before making investment decisions. Past performance is not necessarily a guide to future performance, nor are estimates made to give an indication of future performance or trends. PTSIMI as the Investment Manager is registered and supervised by the OJK.



Facebook: Schroders Indonesia Youtube: Schroders Indonesia LinkedIn: Schroders

Schroders